

# BloomBee Series

Nowadays, most people are need the high watts LED lighting to grow they plants. They wasted more electric used for the good harvest.

Actually for the plants growing is need the right spectra and time.

We design the BloomBee Series which is use the unibody auto radiating system to solve the heat dissipation. It's can keep the lighting working good and reduce the energy loss. And the special diamond Lens (99% Purity) is keep all the lighting can illuminated out, so that the plants can absorb higher purity spectra. So we can save money to grow your plants fast and harvest simultaneously protect our environment, that is what we pursue.



### BloomBee LED Grow Lighting Features.

The 5 watt high power LED of the brands from Epistar & Bridgelux.

High PAR value, great for the plants growing.

Simulate honeycomb elements for the ventilation vents, less heat.

Energy saving and powerful which is better for protect our planet.

Two switches, control the vea & bloom.

UL High quality fans on back run against heat.

The unibody cooling design easy and fast solve the heat for the whole light.

Full spectrums with the Secondary Lens which is over 2 times power than the HPS.

Made by scientific and orderly, to be sure all parts with no mistake. almost no need maintain.

Hanging kits included, easy installing your lights.

Over 50,000 hours lifespan.

Three-Year Warranty.

### Two switches - Three ways control.

Veg: To provide the excellent vegetative for growth period.

Bloom: To expand flowering in the blooming period.

Veg & Bloom: The dual light spectrums to provide super vegetative growth and the flowering stage.



### BloomBee LED Grow Lighting Design

We focusing the simple design language, the most feature is the unibody cooling design. We simulate honeycomb elements for the ventilation vents which is easy and fast solve the heat for the whole light.

We designed the light to be as easy to use as it's beautiful to look at. We made it scientific and orderly, to be sure all parts with no mistake.

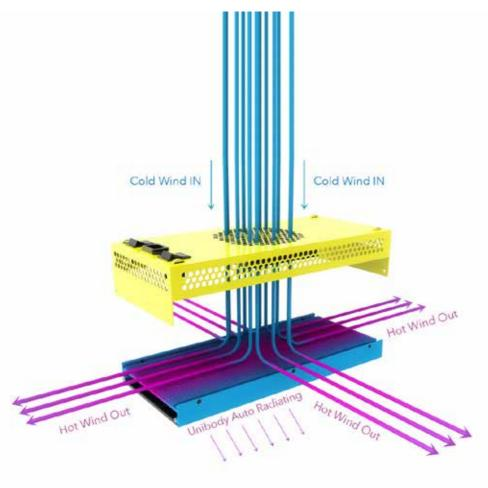
The full spectrums with the secondary lens which it's over 2 times power than the HPS. and it's great for the plants growing.


The 90° degree secondary optical lens used on each LEDs to help collect and focus the spectral growing power to penetrate deep within the plant canopy.

The BloomBee Series is the newest Indoor LED Grow Lights from MicMol.

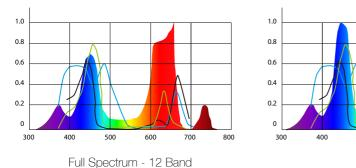
The most powerful LED Grow lights. Featuring an all new, perfected 12-band spectral output and the highest PAR per watt of any other LED grow light ever created.

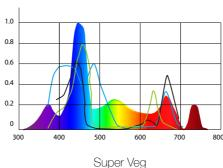


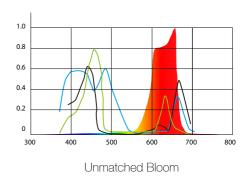




## Lighting Specturm - 12 Band

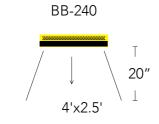




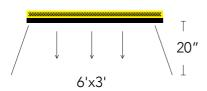


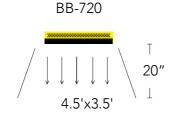
## Lighting Coverage

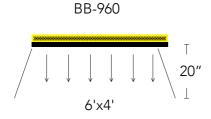
BloomBee 20" From Light Source



BB-480

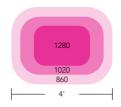




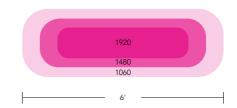


### Lighting Par Value

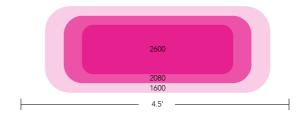
BB-240 18" From Light Source




BB-480 18" From Light Source



BB-720 18" From Light Source



BB-960 18" From Light Source





## Lighting Compare



#### BloomBee 240

Item No.: BB-150 Actual Power: 114W Bloom Power: 57W Veg Power: 57W HID Equivalent: 300W Diode Wattage: 5W Total Diodes: 48 x 5W

LED Brands: Epistar & Bridgelux

Modules: 2

Diodes per Module: 24 Secondary Lens: 90° Spectrum: 12 Band Footprint: 3.0' x 1.5' Weight: 3.0kg

Dimensions: 360X160X70mm Packing: 450x170x50mm Input Voltage: AC 100-240V

Warranty: 3 Years



#### BloomBee 480

Item No.: BB-300
Actual Power: 228W
Bloom Power: 114W
Veg Power: 114W
HID Equivalent: 600W
Diode Wattage: 5W
Total Diodes: 96 x 5W

LED Brands: Epistar & Bridgelux

Modules: 4

Diodes per Module: 24 Secondary Lens: 90° Spectrum: 12 Band Footprint: 3.0' x 2.0' Weight: 6.0kg

Dimensions: 720X160X70mm Packing: 450x170x50mm Input Voltage: AC 100-240V

Warranty: 3 Years



#### BloomBee 720

Item No.: BB-450
Actual Power: 342W
Bloom Power: 171W
Veg Power: 171W
HID Equivalent: 900W
Diode Wattage: 5W
Total Diodes: 144 x 5W
LED Brands: Epistar & Bridgelux

Modules: 6

Diodes per Module: 24 Secondary Lens: 90° Spectrum: 12 Band Footprint: 3.5' x 2.5'

Weight: 9.0kg

Dimensions: 480X360X70mm Packing: 450x170x50mm Input Voltage: AC 100-240V

Warranty: 3 Years



#### BloomBee 960

Item No.: BB-600
Actual Power: 456W
Bloom Power: 228W
Veg Power: 228W
HID Equivalent: 1200W
Diode Wattage: 5W
Total Diodes: 192 x 5W

LED Brands: Epistar & Bridgelux

Modules: 8

Diodes per Module: 24 Secondary Lens: 90° Spectrum: 12 Band Footprint: 5.0' x 2.0' Weight: 12.0kg

Dimensions: 720X320X70mm Packing: 450x170x50mm Input Voltage: AC 100-240V

Warranty: 3 Years

